

Name:	Answer Key
Class Period:	
Ciass i citoa.	

Printmaking


Linoleum Block
Is <u>carved</u> to create a relief surface.
After it's carved, it's like a and can be inked and printed.
Linoleum Handle & Blades
There are different sizes ofblades that can be inserted into the carving handles.
The blades have different numbers from $\frac{1}{2}$ to $\frac{5}{2}$.
removes the least amount of linoleum from the block
Bench Hook
• is used to the block from around as you cut
 It is extremely important that your block _ touch hook.
You must always cut from yourself!
 If you have to cut in a different direction, then you your block so you can continue cutting safely.
Never carve toward yourself!







Inking Plate



Linoleum Block